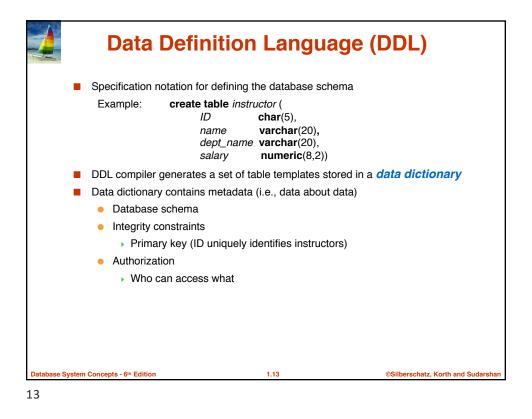
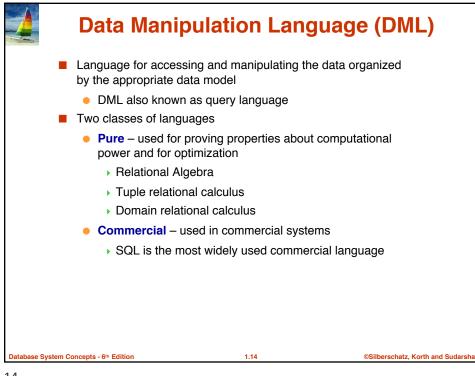
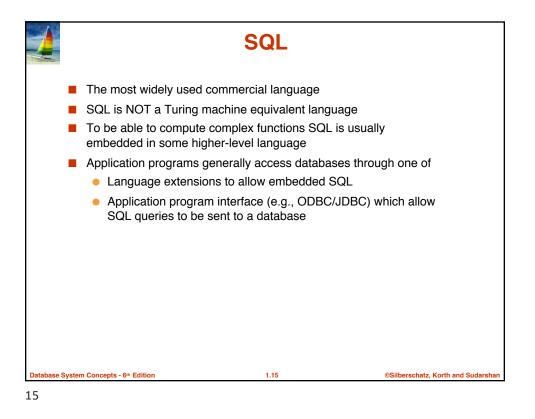
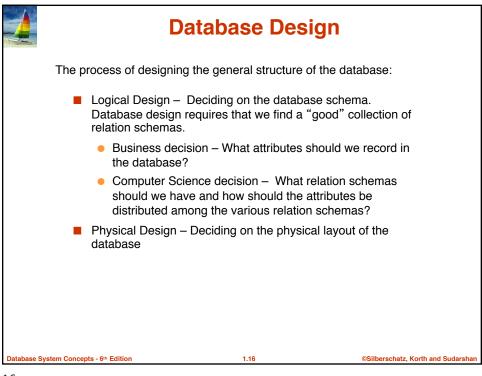


🤰 🛛 A Sa	mple	Relat	iona	al Da	ata	base
	ID	name	dept_	name	saları	a
	22222	Einstein	Phys	-	95000	
	12121			nce	90000	
	32343			60000		
	45565	Katz			75000	
	98345	Kim			80000	
	76766	Crick	Biolo		72000)
	10101	Srinivasa			65000)
	58583	Califieri	Histo	bry	62000)
	83821	Brandt		p. Sci.	92000	
	15151	Mozart			40000	
	33456	Gold	Phys		87000	
	76543	Singh Finance 800)
		(a) The insi	tructor tab	la		
		(1) 110 110	<i>.7 actor</i> (ac)	ic.		
	-					
		dept_name	building	budg	get	
	Ī	Comp. Sci.	Taylor	10000	00	
		Biology	Watson			
		Elec. Eng.	Taylor	8500		
		Music	Packard	8000		
		Finance	Painter	12000		
		History				
	L	Physics	Watson	7000	0	
		(b) The	departmen	t table		
abase System Concepts - 6th Edition		1.12				©Silberschatz, Korth and Sudars



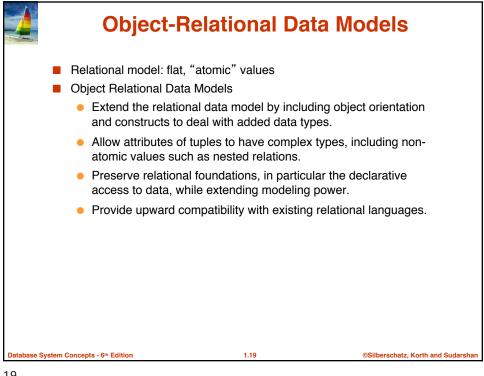




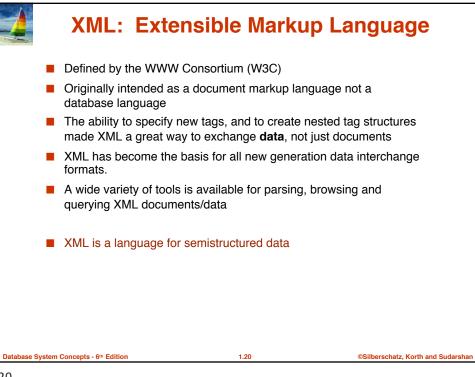


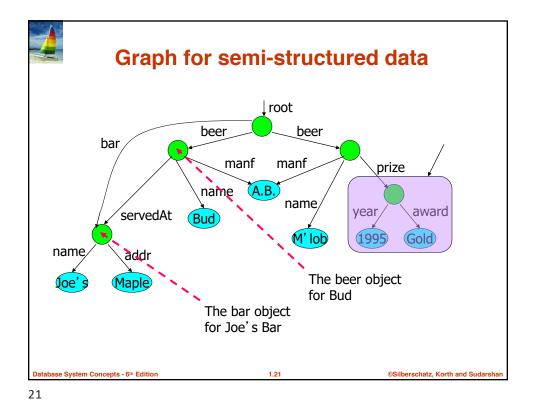
ID	name	salary	dept_name	building	budget
22222	Einstein	95000	Physics	Watson	70000
12121	Wu	90000	Finance	Painter	120000
32343	El Said	60000	History	Painter	50000
45565	Katz	75000	Comp. Sci.	Taylor	100000
98345	Kim	80000	Elec. Eng.	Taylor	85000
76766	Crick	72000	Biology	Watson	90000
10101	Srinivasan	65000	Comp. Sci.	Taylor	100000
58583	Califieri	62000	History	Painter	50000
83821	Brandt	92000	Comp. Sci	Taylor	100000
15151	Mozart	40000	Music	Packard	80000
33456	Gold	87000	Physics	Watson	70000
76543	Singh	80000	Finance	Painter	120000

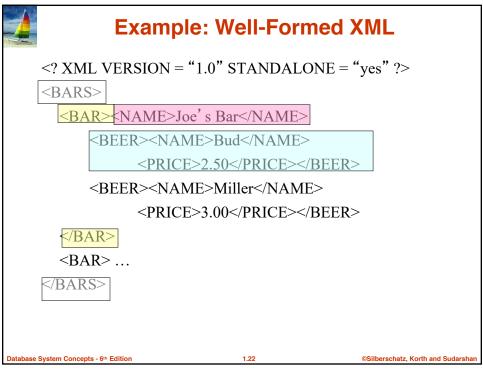
Design Approaches Need to come up with a methodology to ensure that each of the relations in the database is "good" Two ways of doing so: • Entity Relationship Model Models an enterprise as a collection of entities and relationships • Represented diagrammatically by an entity-relationship diagram • Normalization Theory Formalize what designs are bad, and test for them 1.18 Database System Concepts - 6th Edition ©Silberschatz, Korth and Sudarsha

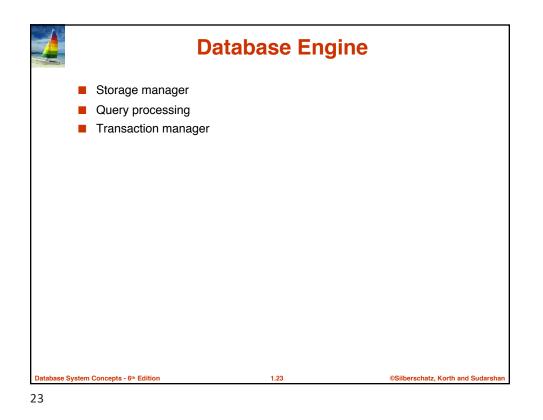


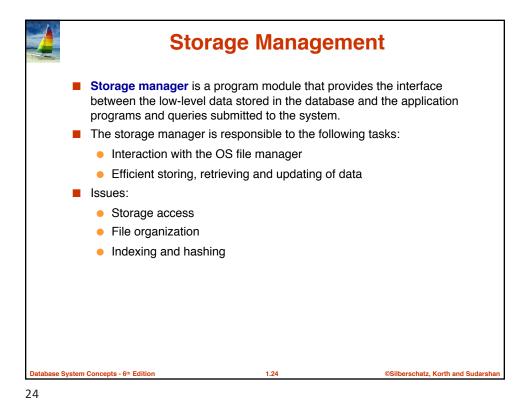


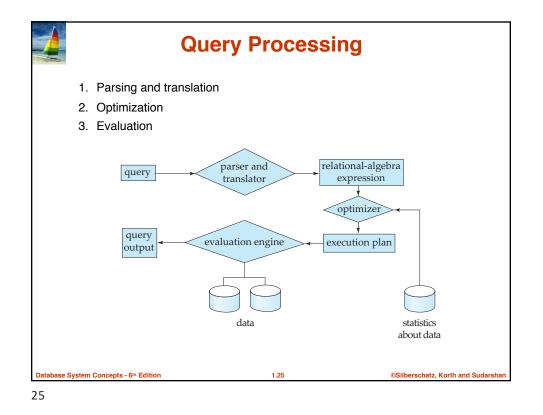


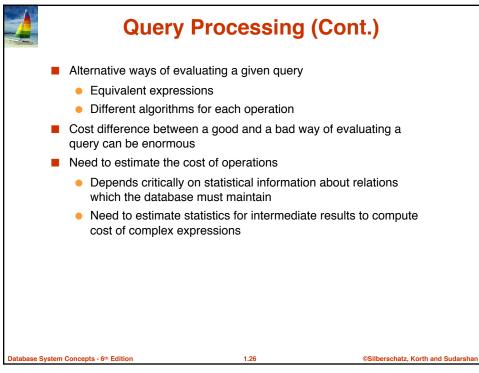


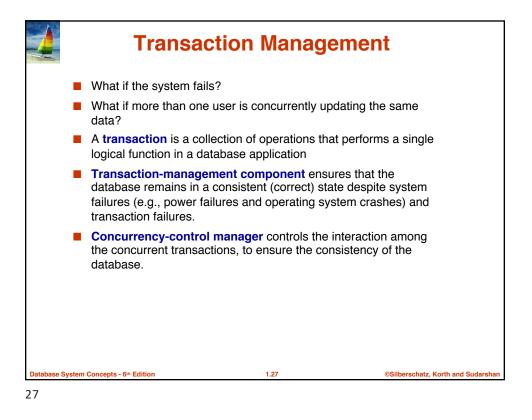


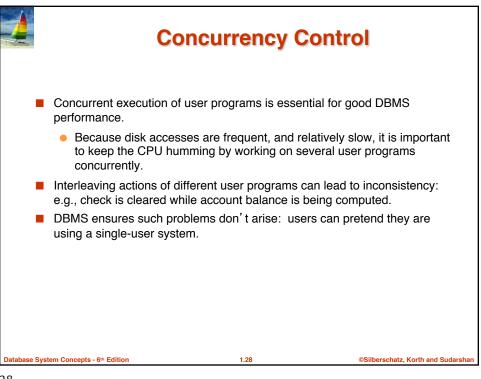


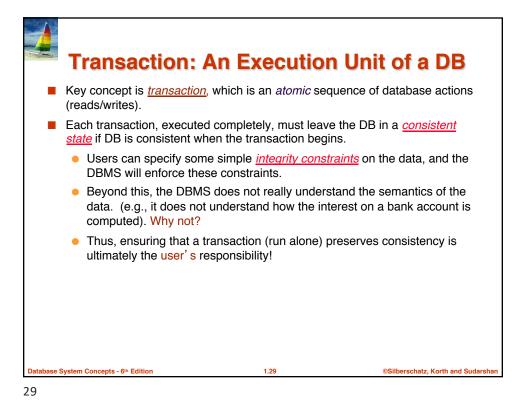


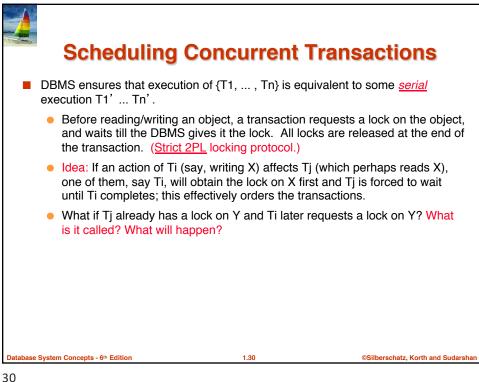


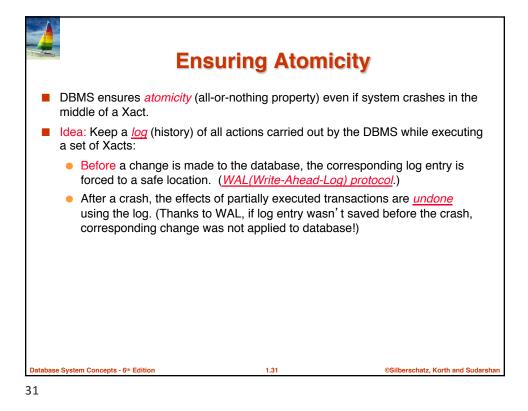


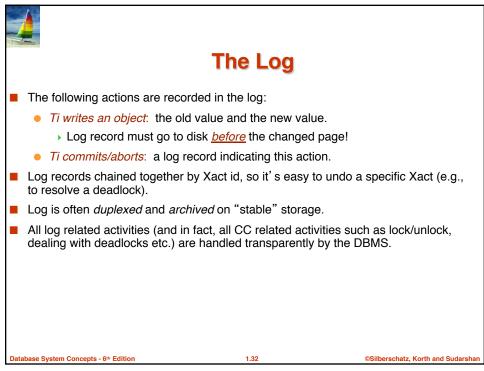


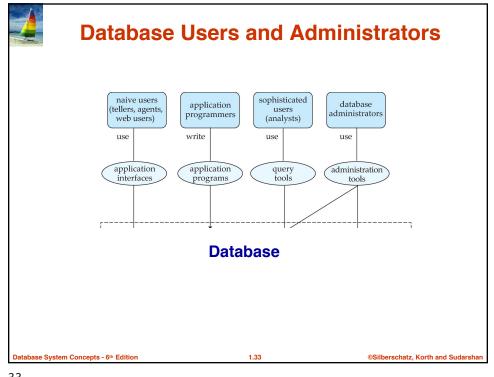


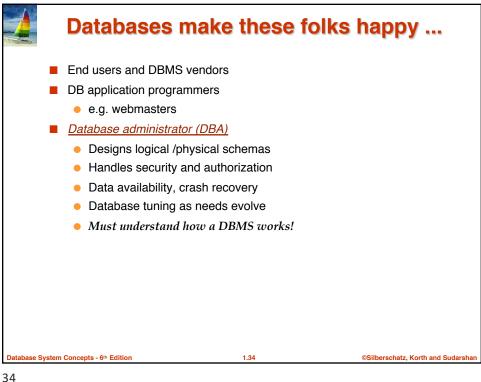


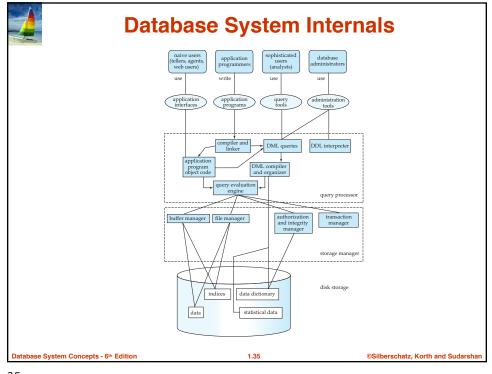


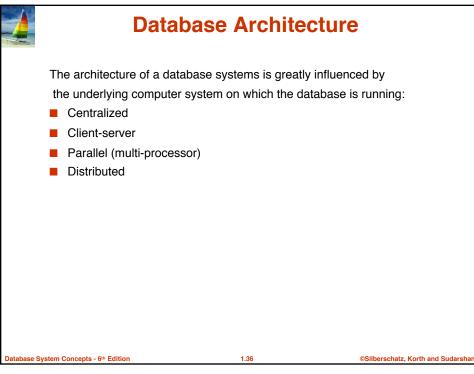


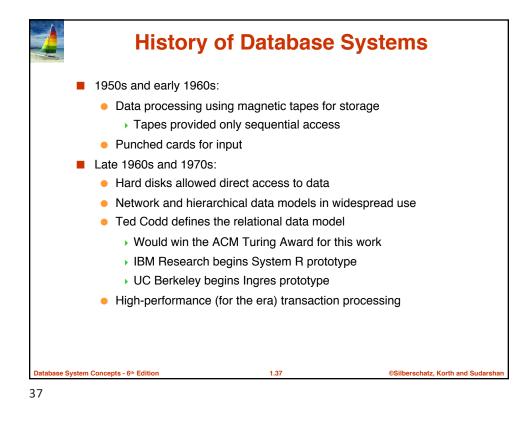


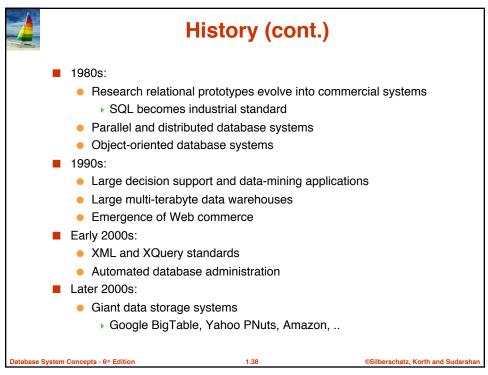





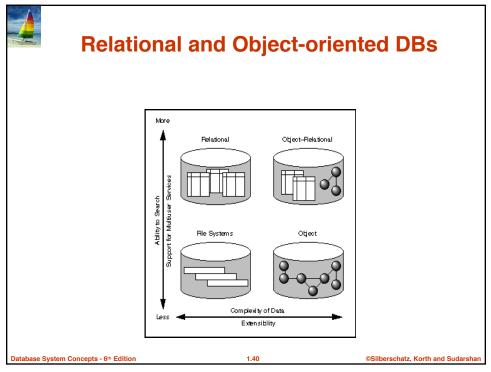


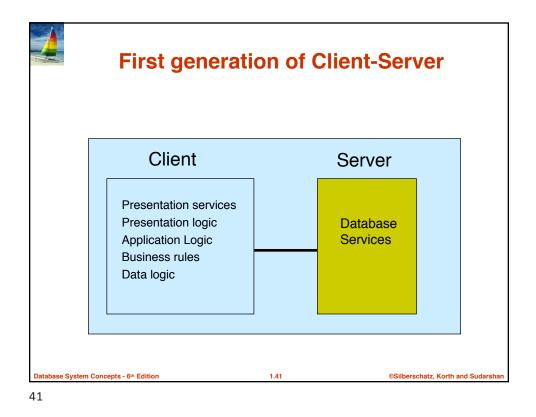


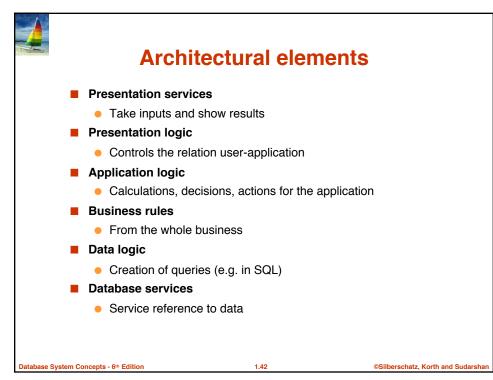


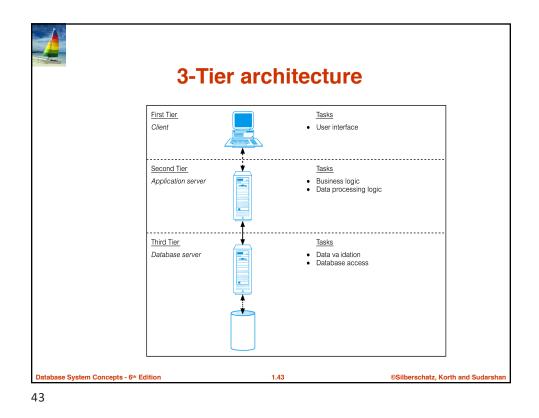


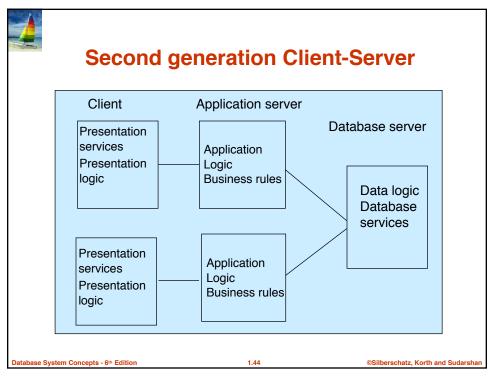





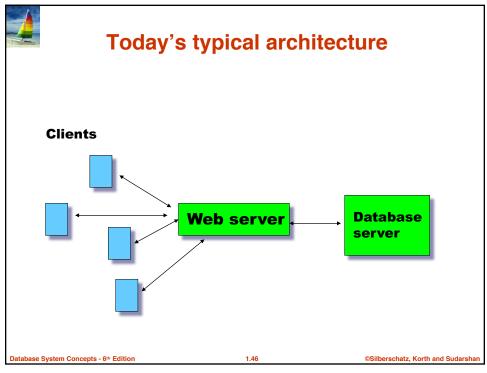


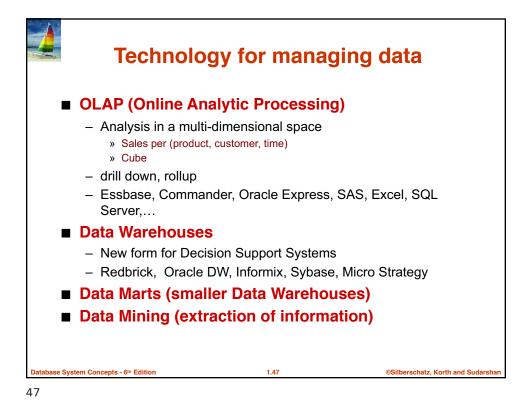




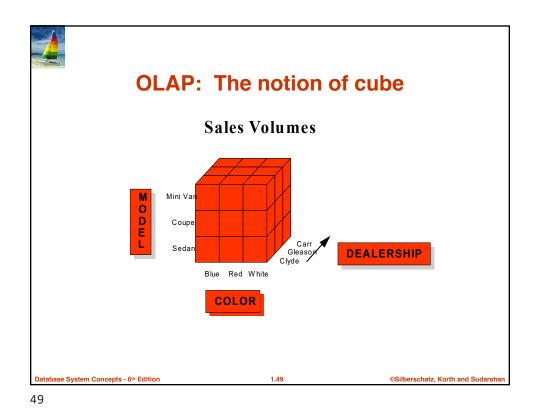





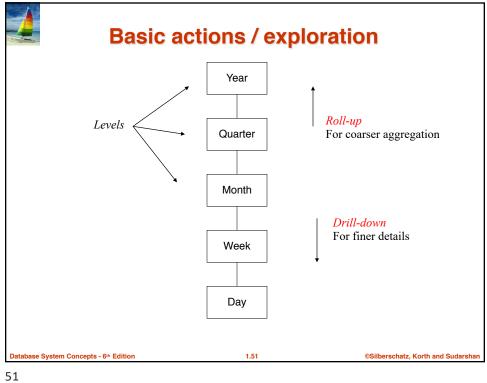




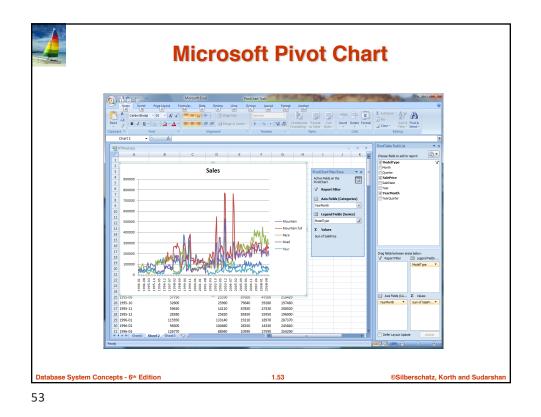


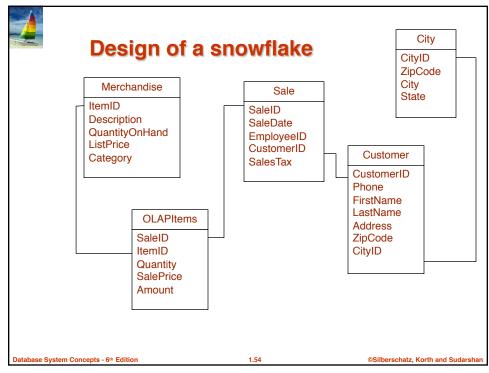


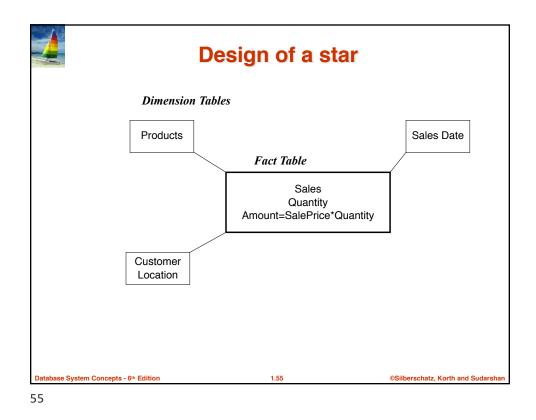


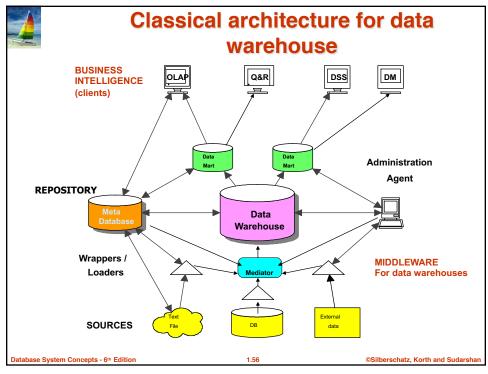


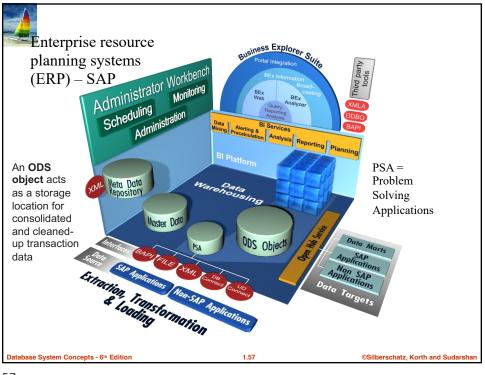
	- ~ ~ ~ ~ [Microsoft I		wotTable Tools	AN AN		
	Home Insert otTable Name: Active Field:	Group Selection	ata Review View	Options Design			
	otTable1 Sum of Sale Options * 🚱 Field Se		AL Sort Refresh Chang	Data Clear Select Move	PivotChart Formulas		
	PwotTable Active		Sort Data	Actions	Tools	Show/Hide	-
		• Jx 10690230			Pive	it Table Field List 👻 🗙	1
	RTPivot.adsx	вс	D E	F G	- ×	cose fields to add to report:	
	1 Sum of SalePrice C	olumn Labels 🔐				NodelType Y	0
	2 Row Labels ▼ M 3 ⊕ 1994	Aountain Mountain fu \$559,020		Tour Grand Total 4 \$346,201 \$2,320,978		Month	
	4 @1995	\$567,940	\$294,390 \$1,074,49			Quarter SalePrice	
	5 1996	\$1,469,870	\$1,374,850 \$361,02			SaleState Year	
	6 ± 1997 7 ± 1998	\$783,820 \$1,826,3 \$1,366,180 \$2,712,3			2	YearMonth	
	8 1999	\$3,138,210 \$2,792,3	30 \$1,998,490 \$1,816,79	0 \$634,260 \$10,380,080		YearQuarter	
	9 ± 2000 10 ± 2001	\$1,657,070 \$1,611,9 \$1,221,870 \$1,399,2					
	11 * 2002	\$1,221,870 \$1,399,2 \$1,523,740 \$2,507,5					
	12 @ 2003	\$2,241,600 \$3,675,7					
	13 # 2004 14 # 2005	\$896,390 \$3,372,6 \$934,540 \$2,812,9	90 \$1,858,720 \$2,183,07 30 \$3,113,150 \$2,285,41				
	15 @ 2005	\$1,205,720 \$2,700,0			-		
	16 = 2007	\$1,098,330 \$3,370,8	90 \$4,431,690 \$2,965,45	0 \$313,340 \$12,179,700			
	17 2007-01 18 2007-02	\$63,590 \$297,0 \$88,660 \$278.4				g fields between areas below: Report Filter Column Labels	
	19 2007-02	\$98,780 \$282,4			¥	Report Filter Column Labels	
	20 2007-04	\$71,210 \$199,6				(NAME AND A DEC	
	21 2007-05 22 2007-06	\$92,080 \$297,7 \$93,320 \$310,4					
	23 2007-07	\$109,880 \$292,6					
	24 2007-08	\$83,090 \$228,9				Row Labels X Values	
	25 2007-09 26 2007-10	\$82,370 \$293,4 \$93,430 \$292,9				Row Labels 2. Values	
	27 2007-10	\$128,150 \$295,1				zarMonth •	
	28 2007-12	\$93,770 \$301,9					
	29 2008 30 Grand Total			0 \$471,980 \$10,690,230 4 \$5,428,441 \$109,302,758			
	31			4 93,420,441 9109,302,730			
	H ↔ H Sheet1 / SP	neet2 / Sheet3 / 知 /				Defer Layout Update Update	
Re	idy					Ⅲ 100% (=) (+) ,	8



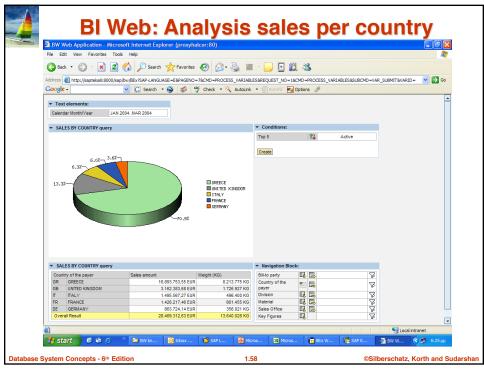


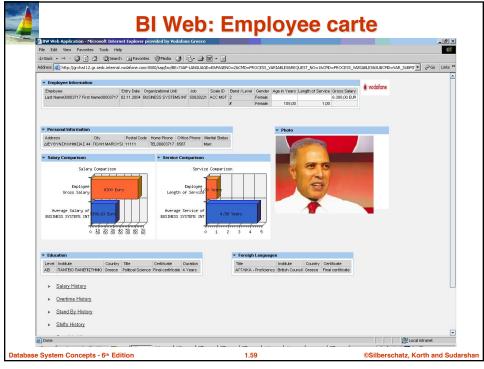




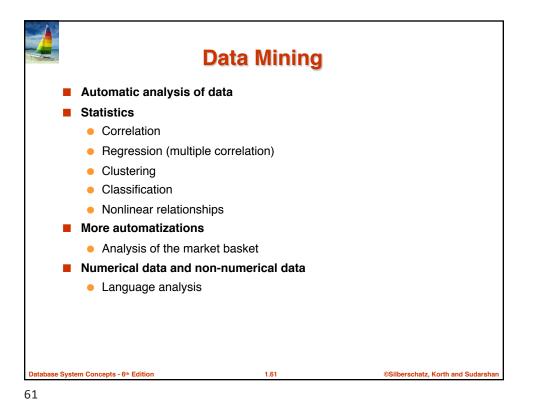


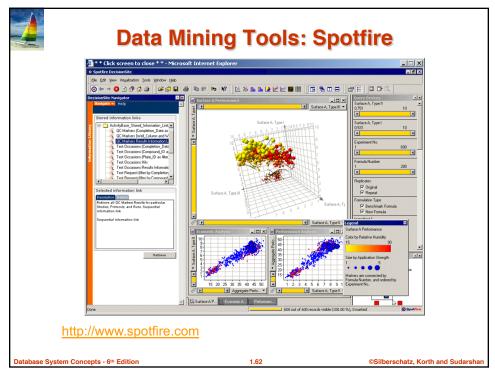


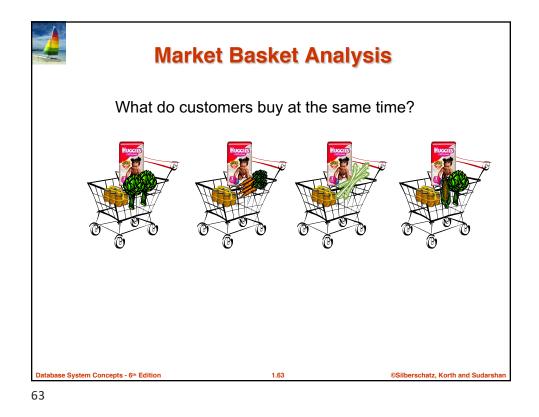


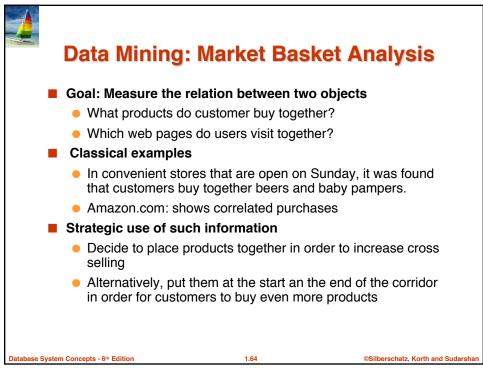


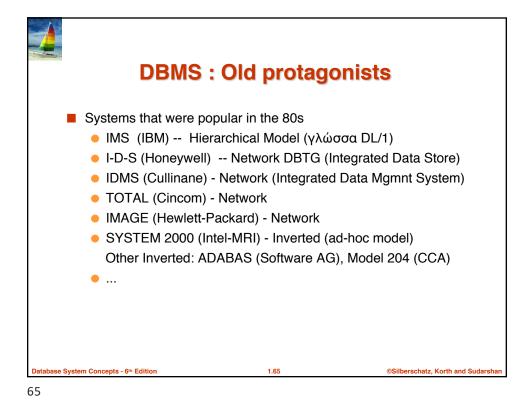
Planning Edit Goto Utilities									SAP	/	
		168	8908	3 🖁	i 🛛 🖓						
Enter plan data				_						100 AU	1000
					-						
Close navigation 🚹 Planning	orofile Global planning s	equen	ces Set Var	ables							
Planning areas	Technical name		▼ 18								
🗢 🌍 Actual & Budget data	SALES03			#	Not as	signed					
	PL01 PP01		cal year/period								
Copy actual to budget Σ ΕΣΩΤΕΡΙΚΟ	PP01 PL02	- 10	22. jouriperiou	501.2		, 2000					
Copy actual to budget	PP01										
	SALES02		60		E						
Εισαγωγή budget - ΕΞΩΤΕΡΙΚΟ	PL03			_							
Budget	PP01		Material group						ΤΡΙΤΕΣ ΧΩΡΕΣ (Τιμή)		а, "
Εισαγωγή budget - ΕΣΩΤΕΡΙΚΟ	PL04	_		SH	72,000	420,00	EUR	0,000	0,00	USD	
Budget	PP02 PL05		01020	SH	20,000	590,00	EUR	62,000	645,00	USD	
 Υπολογισμός αξίας Budget price X Actual Qty 	PE05	-	01030	SH	142,000	540,00	EUR	794,000	710,00	USD	
Budget price X Actual diy			01040	SH	65,000	700,00	EUR	389,000	970,00	USD	1
			01050	SH	122,000	800,00	EUR	457,000	1.120,00	USD	1
			01054	SH	132,000	1.000,00	EUR	231,000	1.300,00	USD	1
			01060	SH	8,000	900,00	EUR	0,000	0,00	USD	1
			01064	SH	21,000	1.550,00	EUR	0,000	0,00	USD	1
			01070	SH	3,000	460,00	EUR	0,000	0,00	USD	1
		21	01080	SH	51,000	450,00	EUR	0,000	0,00	USD	1
	Technical name		01090	SH	0,000	0,00	EUR	0,000	0,00	USD	1
	PL03	_	01100	SH	56,000	600,00	EUR	0,000	0,00	USD	1
	0-MP		01110	SH	3,000	800,00	EUR	25,000	900,00	USD	1
Manual Planning	MP01		01120	SH	3,000	800,00	EUR	198,000	900,00	USD	1
			01130	SH	0,000	0,00	EUR	34,000	1.120,00	USD	1
			01200	SH	17,000	750,00	EUR	0,000	0,00	USD	1
			02010	C0	42,000	325,00	EUR	0,000	0,00	USD	1
			02020	CO	173,000	520,00	EUR	225,000	500,00	USD	1
			02030	CO	49,000	615,00	EUR	17,000	670,00	USD	1
			02050	CO	241,000	1.500,00	EUR	38,000	1.885,00	USD	15
			02054	CO	303,000	1.450,00	EUR	0,000	0,00	USD	ł
	•			-						•••	
							_	5 DI 1947	(000) 5 7		1
								BWP (1)	(900) 🔁 sapteka5	INS	1

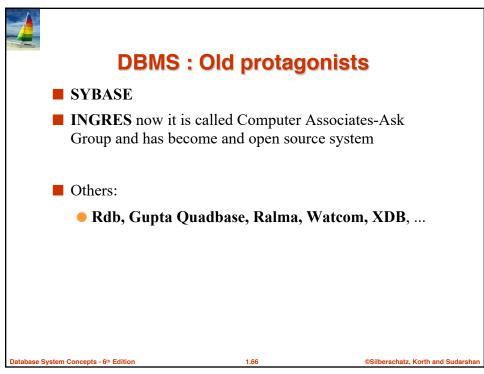


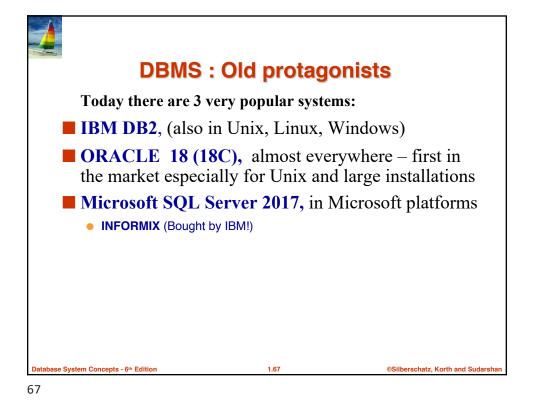


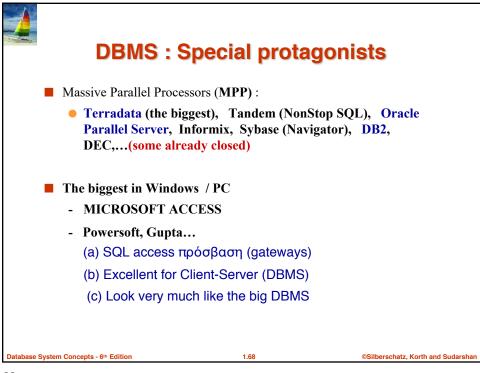


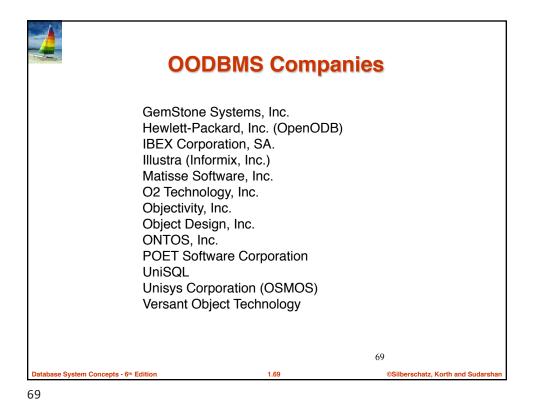




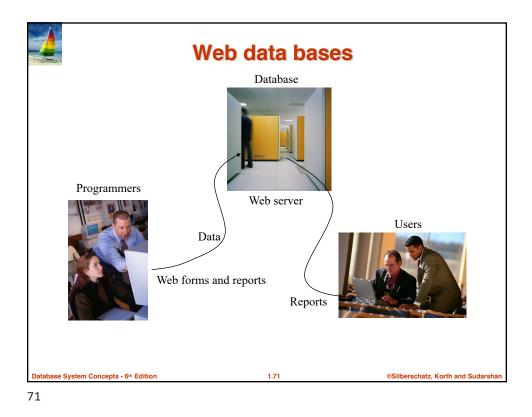


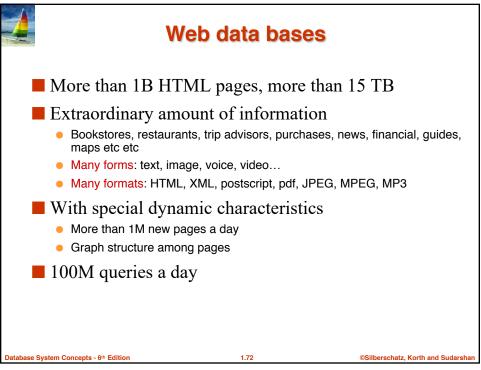


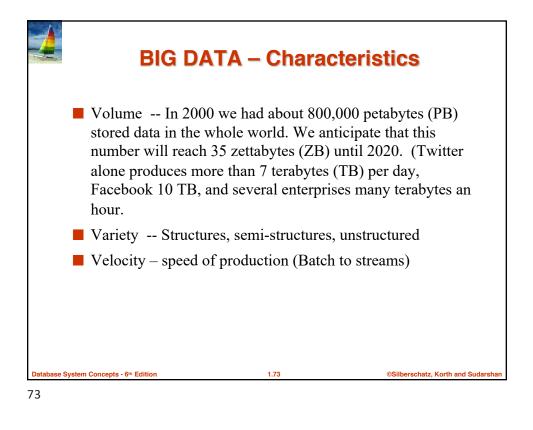


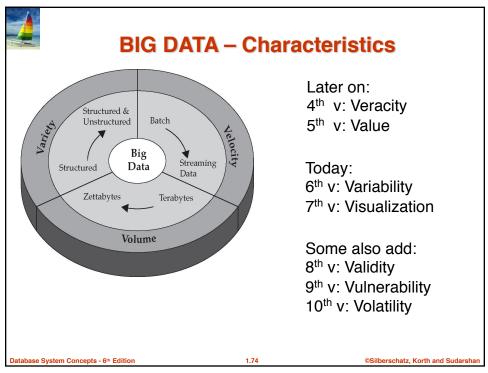


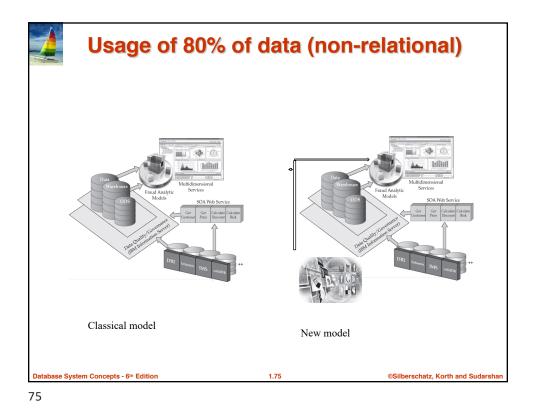
<image><section-header><list-item><list-item><list-item><list-item><list-item><list-item><list-item><table-container>

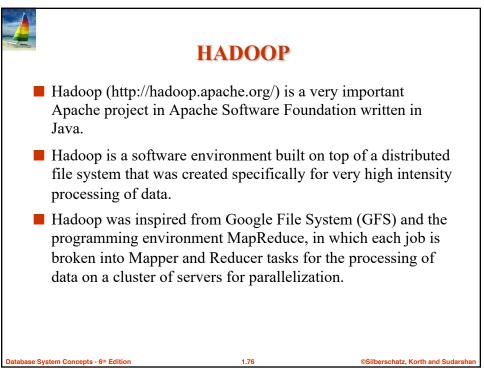


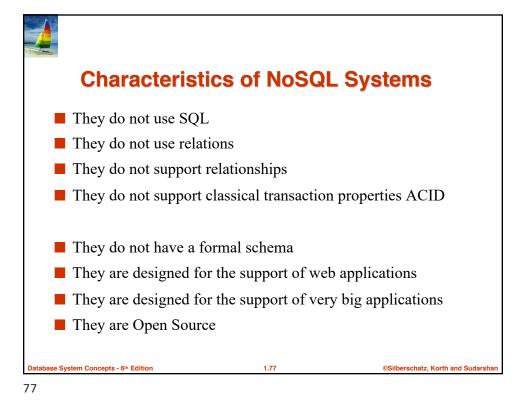


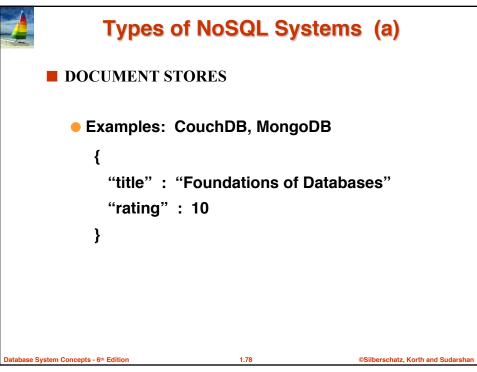


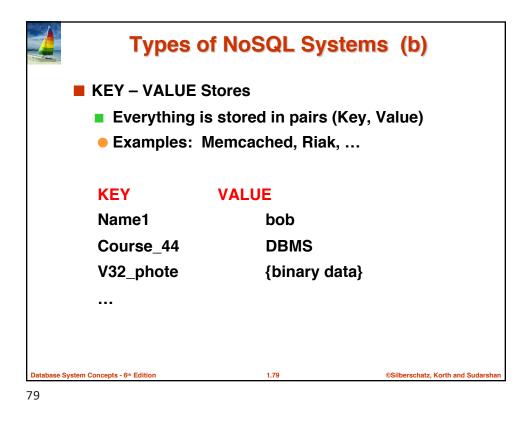


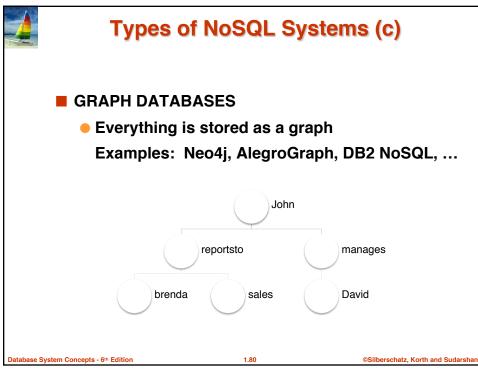


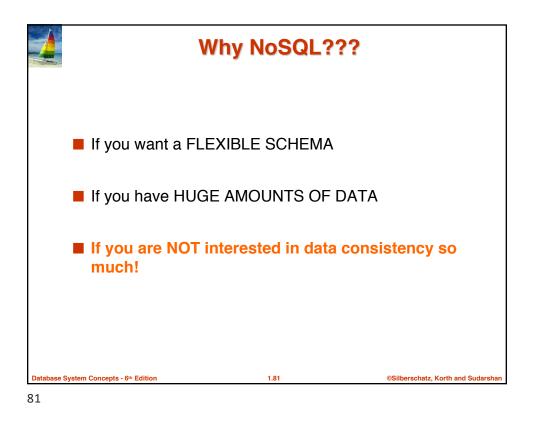












Cloud Cor	nputing with Data	Dases
Google: BigTable, for inte	ernal storage	
AppEngine: http	://code.google.com/appengine/	
Excellent for co	omplex objects	
Generic: Hadoop (Apacl	ne) - Open source for Cloud	
Amazon:		
S3	Big files	
	http://aws.amazon.com/s3/	
SimpleDB	Similar to BigTable	
	http://aws.amazon.com/simpledb	<u>/</u>
RDS	Service for relational data	
	MySQL or Oracle 12g	
	http://aws.amazon.com/rds/	
Microsoft:		
Azure SQL Se		
http://w	ww.microsoft.com/windowsazure/	
Database System Concepts - 6th Edition	1.82	©Silberschatz, Korth and Sudarshan

